

# MIDLANDS TECHNICAL COLLEGE MTC - CET FLOORING REPLACEMENT

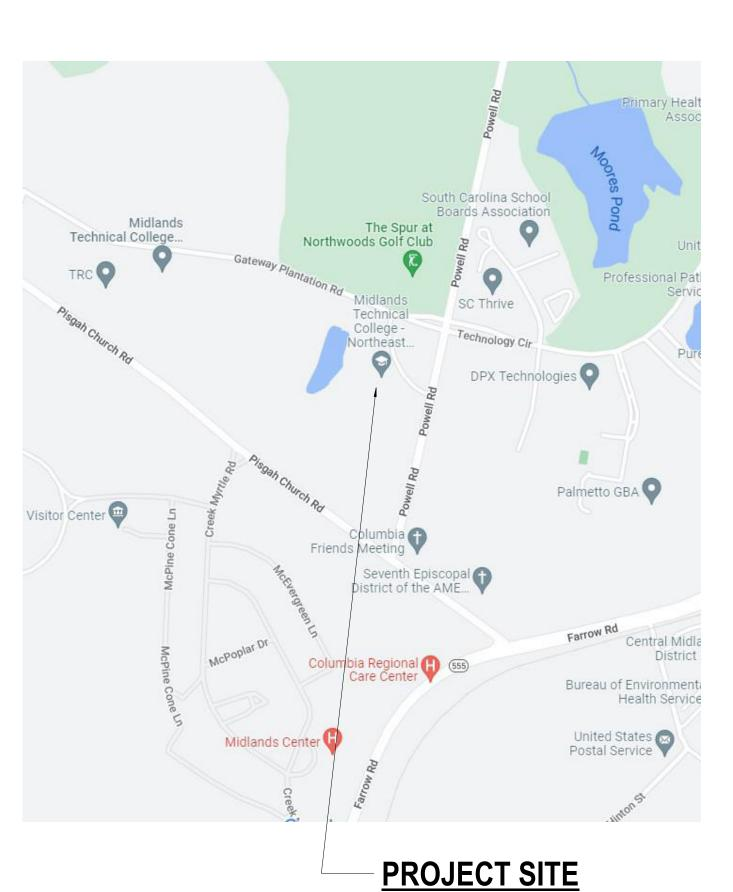
151 POWELL RD | COLUMBIA, SC ARCHITECT'S PROJECT NUMBER 22.305.02 STATE PROJECT NUMBER H59-N179-CL

OCTOBER 27, 2022

# BID SET



### AREA MAP



## SITE MAP



### **PROJECT TEAM**

ARCHITECT
QUACKENBUSH ARCHITECTS + PLANNERS
1217 HAMPTON STREET
COLUMBIA, SC 29201
T: 803.771.2999

# INDEX OF DRAWINGS

G-000 COVER SHEET, INDEX OF DRAWINGS

ARCHITECTURAL

AD-101 DEMOLITION FLOOR PLANS

A-701 FINISH FLOOR PLANS & FINISH MATERIALS

### **GENERAL PHASING NOTES**

B. BOTH STAIRS SHALL NOT BE CLOSED AT THE SAME TIME.

A. WORK IS TO OCCUR AFTER HOURS AND/OR WHEN THE BUILDING IS NOT OCCUPIED.

CONSENT OF QUACKENBUSH ARCHITECTS + PLANNERS IS PROHIBITED AND ANY INFRINGEMENT WILL BE SUBJECT TO LEGAL ACTION.

COPYRIGHT TM 2019 QUACKENBUSH ARCHITECTS + PLANNERS

PHASE

BID SET

 ISSUE DATE
 10.27.20

 PROJECT NO.
 22.305.

 STATE PROJECT NO.
 H59-N179-0

THIS DRAWING AND THE DESIGN THEREON ARE THE PROPERTY OF QUACKENBUSH ARCHITECTS + PLANNERS.
THE REPRODUCTION, COPYING, OR USE OF THIS DRAWING WITHOUT WRITTEN

QUACKENBUSH\

PLANNERS LLC

COVER SHEET, INDEX
OF DRAWINGS

CUEETNO

G-000

**GENERAL DEMOLITION NOTES** 

B. THE MAJORITY OF DEMOLITION AND RENOVATION WORK SHALL OCCUR WHILE THE BUILDING IS NOT OCCUPIED DURING WINTER BREAK 2022. COORDINATE EXACT SCHEDULE WITH OWNER TO MINIMIZE

C. PRIOR TO PREPARING THE BID, THE CONTRACTOR AND SUBCONTRACTORS SHALL VISIT THE SITE AND

D. VERIFY DIMENSIONS AND EXISTING CONDITIONS AT THE SITE BEFORE COMMENCING WORK AND REPORT

E. ALL ITEMS INDICATED TO REMAIN AND FURNITURE, FIXTURES AND EQUIPMENT THAT ARE PERMANENTLY

F. SHOULD THE CONTRACTOR ENCOUNTER ANY MATERIALS IDENTIFIED AS HAZARDOUS MATERIALS THEY SHALL IMMEDIATELY REFER TO THE GENERAL CONDITIONS AND NOTIFY THE OWNER AND THE ARCHITECT.

G. CONTRACTORS' MATERIALS AND ACTIVITIES SHALL NOT BLOCK ANY EXIT OR IMPAIR FLOOR TO FLOOR

H. CONTRACTOR IS RESPONSIBLE FOR KNOWING AND COMPLYING WITH REGULATION REQUIREMENTS, INCLUDING BUT NOT LIMITED TO FEDERAL, STATE AND LOCAL REQUIREMENTS, PERTAINING TO LEGAL

I. UPON COMPLETION OF DEMOLITION AND NEW WORK, CONTRACTOR SHALL BE RESPONSIBLE FOR PROFESSIONAL CLEANING OF ALL FLOOR FINISHES, SURFACES, AND FURNITURE, FIXTURES AND

HIMSELF WITH THE EXISTING CONDITIONS UNDER WHICH THE WORK MUST BE PREFORMED.

DISCREPANCIES TO THE ARCHITECT FOR RESOLUTION PRIOR TO THE START OF WORK.

MOUNTED SHALL BE PROTECTED DURING DEMOLITION AND NEW CONSTRUCTION.

DISPOSAL OF ALL CONSTRUCTION AND DEMOLITION WASTE MATERIALS.

FAMILIARIZE THEMSELVES WITH ALL EXISTING CONDITIONS, MAKE ALL NECESSARY INVESTIGATIONS AS TO LOCATIONS OF UTILITIES AND ALL OTHER MATTERS WHICH CAN AFFECT THE WORK. NO ADDITIONAL COMPENSATION WILL BE MADE TO THE CONTRACTOR AS A RESULT OF HIS FAILURE TO FAMILIARIZE

A. EXISTING CONDITIONS ILLUSTRATED AS OF SEPTEMBER 2022.

FIRE SEPARATION WHILE THE BUILDING IS OCCUPIED.

EQUIPMENT NOT REMOVED BY THE OWNER.

**DEMOLITION LEGEND** 

WALK OFF SYSTEM TO BE REMOVED

FLOORING AND WALL BASE AS SCHEDULED

COMPLETION OF WORK

AREA NOT INCLUDED IN SCOPE

**DEMOLITION PLAN NOTES TO SHEET** 

DF2 REMOVE EXISTING FLOORING IN AREA INDICATED INCLUDING ALL ASSOCIATED MASTIC AND WALL BASE. PATCH AND PREPARE EXISTING FLOOR SLAB AND WALLS TO RECEIVE NEW

DF3 REMOVE EXISTING WALK OFF SYSTEM AT GROUND FLOOR EXIT DOOR. INFILL WITH FLOOR LEVELER FLUSH TO SLAB AND PREPARE TO RECEIVE NEW FLOORING AS SCHEDULED REMOVE EXISTING FLOORING ON STAIRS AND LANDINGS INCLUDING RUBBER TREAD. NOSING, AND ALL ASSOCIATED MASTIC. PATCH AND PREPARE EXISTING FLOOR SLAB AND

STAIR TREADS TO RECEIVE NEW FLOORING AND NOSING AS SCHEDULED DM1 TEMPORARILY REMOVE FURNITURE AND PROTECT FOR REINSTALLATION AFTER

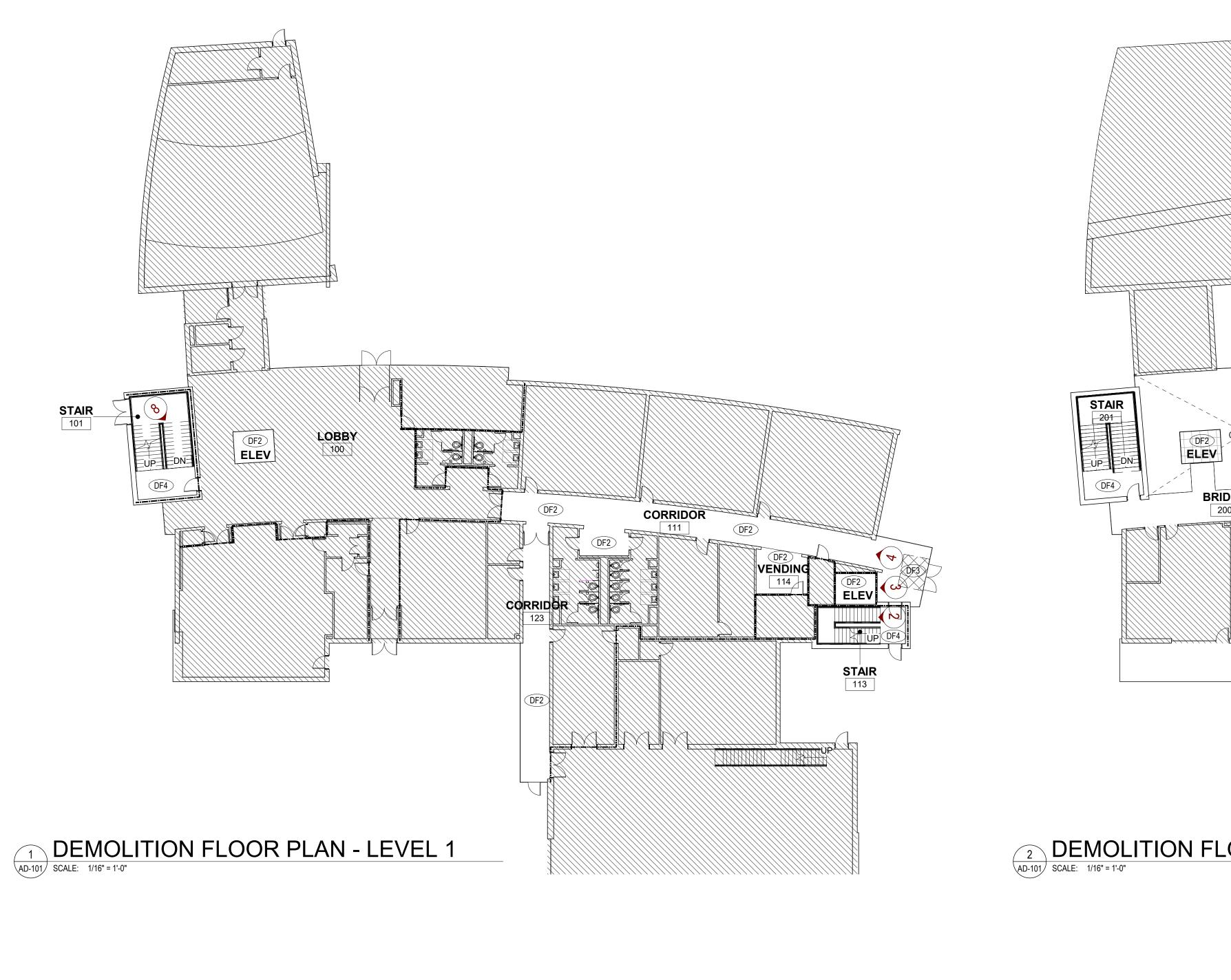
**ISSUE DATE** 22.305.02 PROJECT NO. STATE PROJECT NO. H59-N179-CL

REVISION

PHASE

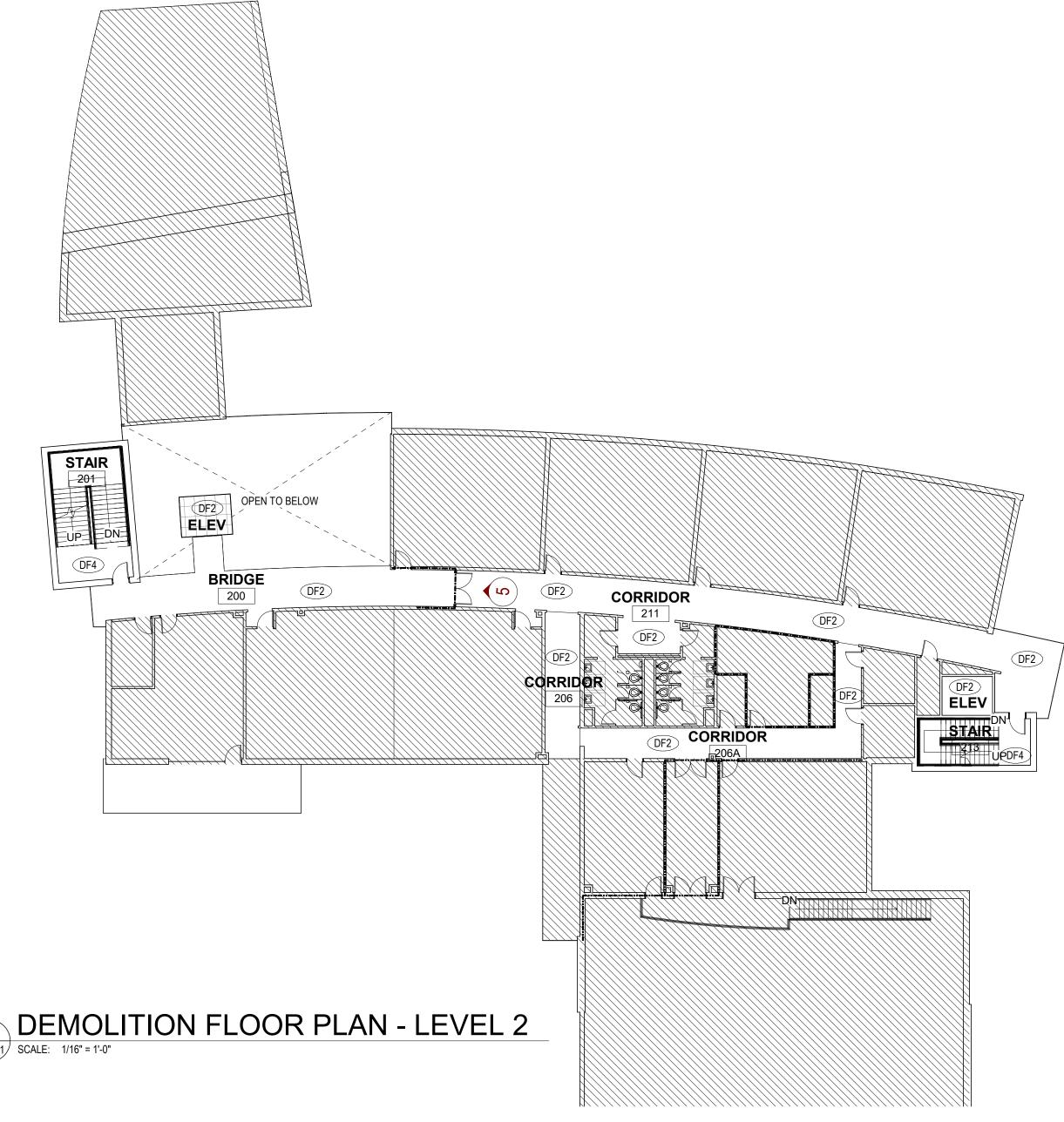
DEMOLITION FLOOR **PLANS** 







— BOUNDARY FOR NEW FLOORING TO ALIGN WITH CENTER OF WALL. PROVIDE TRANSITION STRIP BETWEEN OLD AND

**NEW FLOORING** 











8. BOTTOM OF STAIRWELL 101

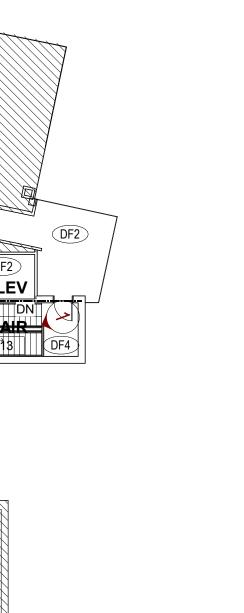












1. VIEW OF STAIR AND LANDING





CORRIDOR ELEV

DEMOLITION FLOOR PLAN - LEVEL 3

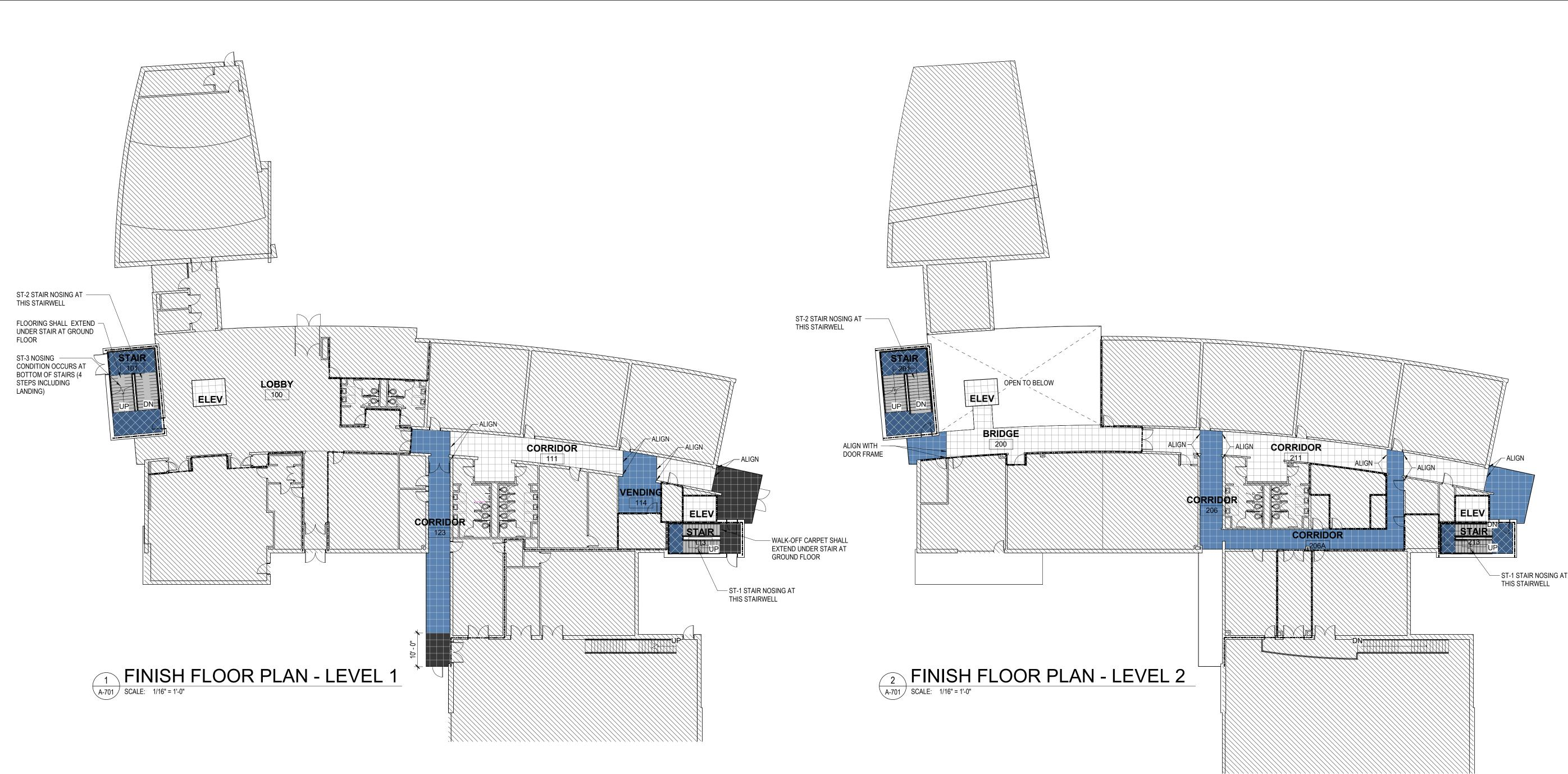
AD-101 SCALE: 1/16" = 1'-0"

PHASE BID SET

10.27.2022 22.305.02 STATE PROJECT NO. REVISION

FINISH FLOOR PLANS & FINISH MATERIALS

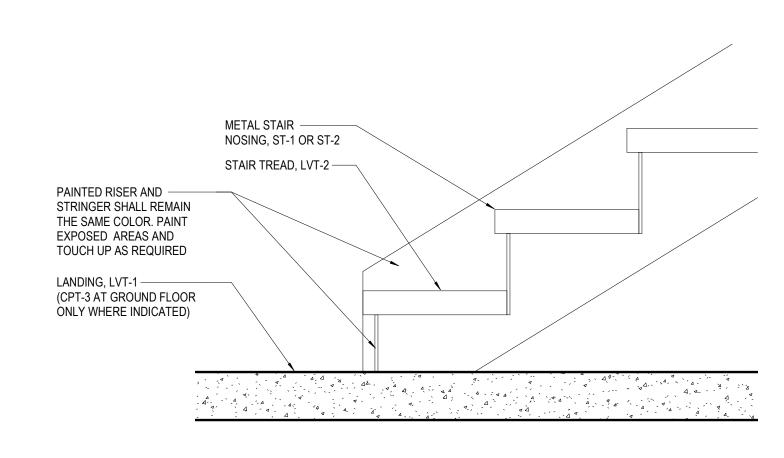
A-701



#### ST-2 METAL STAIR -ST-3 METAL STAIR — NOSING PAINTED RISER -PAINTED RISER -EXISTING COLOR TO EXISTING COLOR TO REMAIN - PAINT REMAIN - PAINT EXPOSED AREAS AND EXPOSED AREAS AND TOUCH UP AS TOUCH UP AS REQUIRED REQUIRED

ST-3 STAIR NOSING

# A-701 SCALE: 3" = 1'-0"



4 STAIR FLOORING
A-701 SCALE: 1 1/2" = 1'-0"

- EXISTING DOOR EXISTING DOOR EXISTING DOOR FRAME EXISTING DOOR FRAME RESILIENT EDGE - RESILIENT EDGE STRIP CARPET AS SCHEDULED CARPET AS SCHEDULED SCHEDULED PORCELAIN TILE 4-4-SCALE 3" = 1'-0" CPT TO CT DS2 CPT TO CPT DS1 3" = 1'-0" EXISTING DOOR FRAME RESILIENT EDGE RESILIENT — FLOORING AS SCHEDULED CARPET AS SCHEDULED SCALE RESILIENT TO CPT

3" = 1'-0"

# PAINTED RISER -EXISTING COLOR TO

**REMAIN - PAINT** EXPOSED AREAS AND

ST-1 STAIR NOSING A-701 SCALE: 3" = 1'-0"

TOUCH UP AS

REQUIRED

— ST-1 STAIR NOSING AT

THIS STAIRWELL

ST-2 STAIR NOSING

NOTE: DRAWING CONTAINS COLOR AND SHALL BE VIEWED/PRINTED IN COLOR FOR COMPLETE INFORMATION.

ON DOOR

REINSTALL FURNITURE IN

SAME LOCATION AS

BRIDGE

FINISH FLOOR PLAN - LEVEL 3

ALIGN WITH -

DOOR FRAME

ST-2 STAIR NOSING AT — THIS STAIRWELL ST-1 METAL STAIR -CENTER OF WALL PATTERN
CENTERED

> ALIGN

CORRIDOR

# **GENERAL FINISH NOTES**

A. WHERE SPECIFIC PRODUCTS ARE INDICATED, ITEM DESIGNATION INCORPORATES QUALITY AESTHETIC APPEARANCE. SEE SPECIFICATIONS FOR EQUAL MANUFACTURERS PER PRODUCT TYPE INDICATED. ACTUAL COLOR SELECTION MAY VARY PER BIDDING OUTCOME. DEPENDING ON LOCATION OF ITEM, ALTERNATES SHALL MATCH IN COLOR/ TEXTURE, AS WELL AS PERFORMANCE CRITERIA, AS APPROVED BY

B. WHERE FINISH SCHEDULES INDICATE MULTIPLE COLORS / PATTERNS OF A PARTICULAR FINISH, SEE REMARKS AND FINISH DRAWINGS / ELEVATIONS FOR COMPLETE DESIGNATIONS, LAYOUT AND DIMENSIONS. SEE ENLARGED PLANS FOR REFERENCES.

C. SCHEDULED BASE SHALL WRAP CORNERS AT DOORS & WINDOWS & RETURN TO JAMB, UNLESS NOTED

D. SCHEDULED FLOOR FINISHES SHALL TERMINATE AT THE CENTER OF THE DOOR(S) IN THE CLOSED POSITION WHEN FLOOR FINISH CHANGES (MATERIAL OR COLOR). SCHEDULED FLOOR FINISH PATTERN SHALL EXTEND AND ALIGN AT DOORS IF SAME MATERIAL EXTENDS BETWEEN TWO ADJACENT ROOMS.

E. SCHEDULED FLOOR FINISHES SHALL EXTEND CONTINUOUSLY UNDERNEATH BASE CABINETRY AND OTHER SEMI-PERMANENT FLOOR MOUNTED ITEMS. F. PROVIDE SELF-LEVELING FLOOR LEVELER AND/OR PATCHING MATERIALS TO MAINTAIN SUBSTRATE

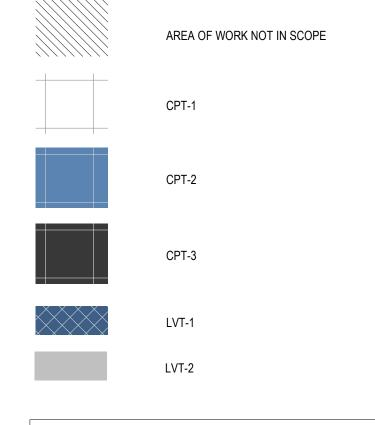
LEVELNESS AS REQUIRED BY FLOORING MANUFACTURER AND AS REQUIRED TO MAINTAIN ACCESSIBILITY DIMENSIONS AT FLOOR TRANSITIONS.

G. PROVIDE RUBBER TRANSITION STRIPS AT ALL CONDITIONS WHERE FLOORING MATERIALS CHANGE IN AREA OF WORK. ALL TRANSITION STRIPS SHALL MEET ADAAG.

H. PREPARE ALL EXISTING SURFACES AS REQUIRED TO RECEIVE NEW FINISHES AS SCHEDULED. I. ALL STAIR LANDING (INCLUDING INTERMEDIATE LANDINGS) FINISH FLOORING SHALL BE LVT-1.

J. ALL STAIR TREAD FINISH FLOORING SHALL BE LVT-2.

# FINISH FLOOR LEGEND



NOTE: ORIENTATION OF HATCH DOES NOT INDICATE DIRECTION OF CARPET/LVT FLOORING

### **FINISH MATERIALS**

**CARPET TILE (CPT)** 

<u> </u>		<del></del>	
CPT-1 MANUFACTURER: PRODUCT: STYLE: COLOR: SIZE: INSTALLATION:	J+J KINETECS PUT A CORK IN IT 1830 2196 JUG 24" X 24" QUARTER TURN	LVT-1 MANUFACTURER: PRODUCT: STYLE: COLOR: SIZE: INSTALLATION	MANNINGTON ACTIVE LINES SHIFT ZOOM BLUE ALS303 18" X 18" ASHLAR ON LANDINGS
CPT-2 MANUFACTURER: PRODUCT: STYLE: COLOR: SIZE: INSTALLATION:	J+J KINETECS PROPEL II 1817 2375 CATAPULT 24" X 24" QUARTER TURN	LVT-2 MANUFACTURER: PRODUCT: STYLE: COLOR: SIZE: INSTALLATION:	MANNINGTON ACTIVE LINES SHIFT POP ALS401 6" X 36" STAGGARED ON STAIR TREADS
CPT-3 MANUFACTURER: PRODUCT: STYLE: COLOR: SIZE: INSTALLATION:	J+J WALK-OFF MODULAR INCOGNITO 7069 INTELLIGENCE 1841 24" X 24" QUARTER TURN	STAIR NOSING (ST)  ST-1  MANUFACTURER: TYPE: STYLE:	KUBERIT OR EQUAL METAL 1 3/4" HIGH WITH PVC INSERT
RUBBER BASE (RB)  RB-1  MANUFACTURER: STYLE: COLOR:	MATCH EXISTING 4" COVE MATCH EXISTING	ST-2 MANUFACTURER: TYPE: STYLE: ST-3 MANUFACTURER: TYPE: STYLE:	KUBERIT OR EQUAL METAL 1" HIGH MIN WITH PVC INSERT  KUBERIT OR EQUAL METAL 1" HIGH MIN WITH PVC INSERT

**LUXURY VINYL TILE (LVT)**